LL-803YD2C-002

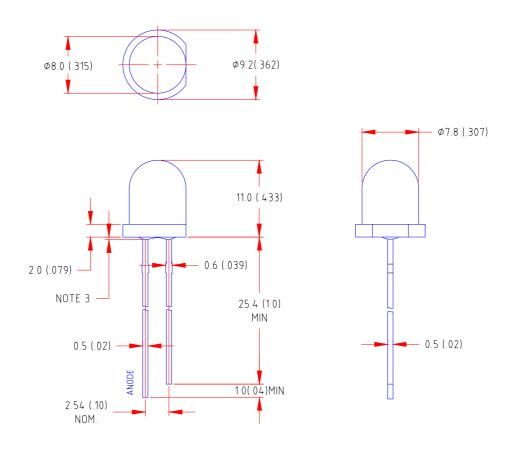
DATA SHEET

QC: ENG: Prepared By:

Features

- ♦ Normal 8mm diameter package
- ♦ Wide viewing angle
- ♦ General purpose leads
- ♦ Reliable and rugged

Package Dimension:



Part NO.	Lens Color	Source Color		
LL-803YD2C-002	Yellow Diffused	Yellow		

Notes:

- 1. All dimensions are in millimeters (inches).
- 2. Tolerance is $\pm 0.25(.010")$ mm unless otherwise noted.
- 3. Protruded resin under flange is 1.0mm(.04") max
- 4. Lead spacing is measured where the leads emerge from the package.
- 5. Specifications are subject to change without notice

Part No.	LL-803YD2C-002	Spec No.	S/N-01030308D	Page	2 of 4
----------	----------------	----------	---------------	------	---------------

Absolute Maximum Ratings at Ta=25

Parameter	MAX.	Unit		
Power Dissipation	100	mW		
Peak Forward Current (1/10 Duty Cycle, 0.1ms Pulse Width)	100	mA		
Continuous Forward Current	50	mA		
Derating Linear From 50	0.4	mA/		
Reverse Voltage	5	V		
Operating Temperature Range	-40 to +80			
Storage Temperature Range	-40 to +80			
Lead Soldering Temperature [4mm(.157") From Body]	260 for 5 Seconds			

Electrical Optical Characteristics at Ta=25

Parameter	Symbol	Min.	Тур.	Max.	Unit	Test Condition	
Luminous Intensity	Iv		30		mcd	I=20mA (Note 1)	
Viewing Angle	2 1/2		50		Deg	(Note 2)	
Peak Emission Wavelength	р		588		nm	I=20mA	
Dominant Wavelength	d		590		nm	I=20mA (Note 3)	
Spectral Line Half-Width			35		nm	I==20mA	
Forward Voltage	V _F		2.1	2.6	V	I==20mA	
Reverse Current	I R			100	μΑ	V _R =5V	

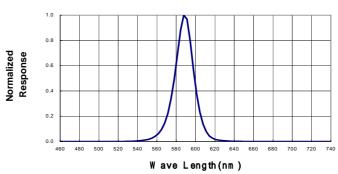
Note:

- 1.Luminous intensity is measured with a light sensor and filter combination that approximates the CIE eye-response curve.
- 2. $_{1/2}$ is the off-axis angle at which the luminous intensity is half the axial luminous intensity.
- 3. The dominant wavelength (d) is derived from the CIE chromaticity diagram and represents the single wavelength which defines the color of the device.

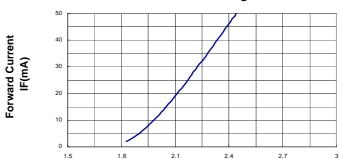
Part No.	LL-803YD2C-002	Spec No.	S/N-01030308D	Page	3 of 4
----------	----------------	----------	---------------	------	---------------

Typical Electrical / Optical Characteristics Curves (25 Ambient Temperature Unless Otherwise Noted)



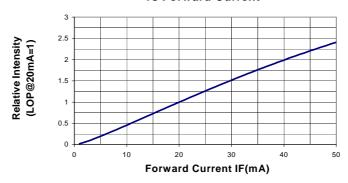


Forward Current vs Forward Voltage

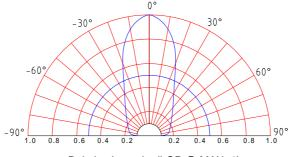


Relative Luminous Intensity vs Forward Current

Forward Voltage VF(V)



Beam Pattern



Relative Intensity (LOP @ MAX=1)